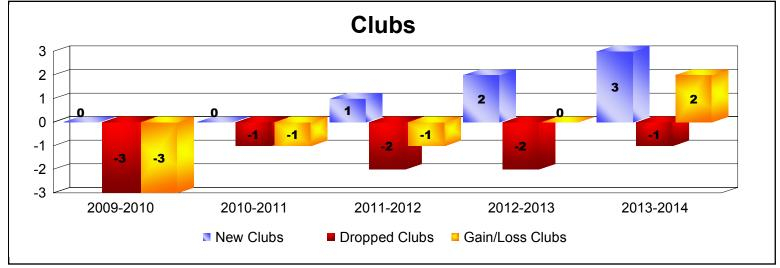
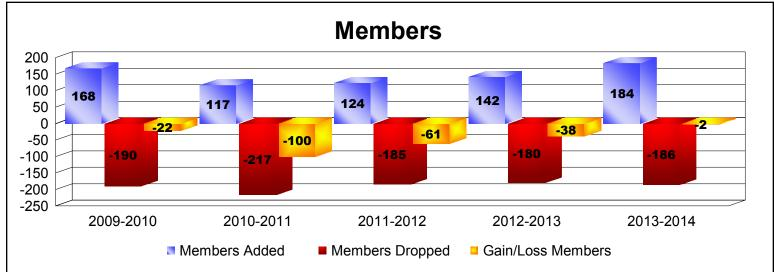
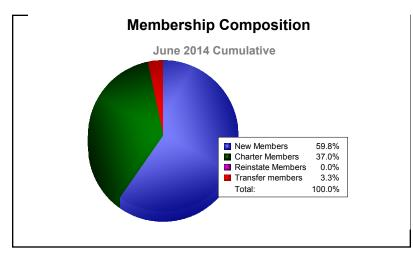
District 116 B

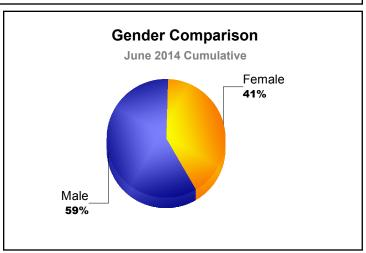
As of June 2014 Cumulative

Year	New Clubs	Dropped Clubs	Gain/ Loss Clubs	New Members	Charter Members	Reinstate Members	Transfer Members	Total Member Added	Total Members Dropped	Gain/ Loss Members
2009-2010	0	-3	-3	133	0	33	2	168	-190	-22
2010-2011	0	-1	-1	91	0	19	7	117	-217	-100
2011-2012	1	-2	-1	96	20	3	5	124	-185	-61
2012-2013	2	-2	0	72	57	7	6	142	-180	-38
2013-2014	3	-1	2	110	68	0	6	184	-186	-2
Average	1	-2	-1	100	29	12	5	147	-192	-45









MBR0065 Page 1 of 1 9/2/2014 12:29:54PM